



# RS-PRO 3.0 – 18.5 RSF-PRO 5.5 – 18.5

Made in Germany



### Motor power: 3.0 – 18.5 kW



RS-PRO 3.0 - 18.5 RSF-PRO 5.5 - 18.5



RSK-PRO 3.0 – 18.5 RSKF-PRO 5.5 – 18.5



RSD-PRO 3.0 – 18.5 RSDF-PRO 5.5 – 18.5



RSDK-PRO 3.0 – 18.5 RSDKF-PRO 5.5 – 18.5



### **RENNER GmbH Kompressoren – success rooted in tradition.**

RENNER GmbH Kompressoren have been known for reliable compressed air for 25 years. As a family owned business with fast decision-making processes, we set the benchmarks in developing, manufacturing and selling efficient screw compressors and complete compressed air stations.

RENNER has more than 160 employees to provide you with first-class technical advice, robust compressor engineering, and reliable service in virtually more than one hundred countries. We offer fast maintenance services in Germany and all over the world through our large distributor network. You can rely on the high quality standards of our oil-injected screw compressors as well as in the segments of oil-free compressed air and piston compressors. We are proud to assist you as a competent sales and service partner worldwide!








### RS-PRO screw compressors – RENNER's compact, robust, high-performance range.

Oil-injected screw compressors in the appropriate power range nowadays represent the most modern and most economical form of compressed air generation. RENNER is dedicated to this compression principle, with a performance range extending from 2.2 – 355 kW and an end pressure of up to 15 bar. RENNER screw compressors with asymmetric profile are designed for powerful industrial operation, with no compromise.

Excellent economy, long service life, and simple, economical maintenance are the most important criteria in the development of new products, and when developing the new RS-PRO series the focus was set firmly on powerful, efficient compressed air supply with low space requirement and easy access to the relevant parts for maintenance.



Picture: PRO 1

### Mobile even without a pallet



All variants with compressed air tank, manufactured and tested in accordance with AD2000 guidelines, can be moved by a forklift without the need for a pallet.

#### Design features and advantages of the RS-PRO series:

- 2-years full functional warranty
- maintenance-friendly due to easily removable covers
- the right solution for all requirements: as a freestanding system, with attached refrigeration dryer and as a complete unit on air receiver in various sizes
- intensive cooling combined with an effective oil-air cooler guarantees operational safety and excellent air quality
- developed for industrial use including continuous operation
- standard components by German brand manufacturers provide a high standard of quality and flexibility
- high-performance compact air end with integrated thermo valve
- effective rear duct silencer and use of rubber-bonded metals guarantee low noise and low vibration operation
- control system RENNERlogic as a standard
- optionally: control systems RENNERtronic / RENNERtronic Plus



### **Belt tension**



Belt tensioning is effected by means of a motor rocker. The optimum sling arrangement of the belt around the pulley ensures even better power transfer.

### **Pre filter frame**



The RS-PRO is optionally available with a pre-filter frame to protect against dirt contamination. The frame can be attached very simply by means of magnets.

### **Radial fan**



The RSF-PRO range is built standard with radial fan. Thanks to the efficient rear duct silencer and the new radial fan, noise levels are reduced to a minimum.



### Protected frequency converter

The frequency converter is separated from the air supply of the compressor by a metal sheet and thus protected from polluting particles.

### Heat exchanger

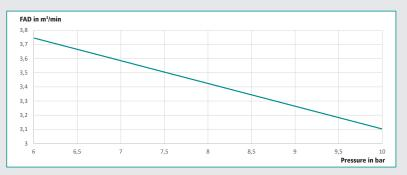
RENNER's RS-PRO range has an optional heat recovery system for industrial or hot water.



### **Operating mode of RSF-PRO screw compressors from 6 to 10 bar (REflex)**

All RENNER compressors with variable speed control adapt flexibly and automatically to current pressure regarding both pressure and free air delivery. Thus the compressor provides at all times the optimally adjusted free air delivery in the set pressure range (6 to 10 bar).

- Free air delivery and control range adjust automatically to current pressure.
- Speed and load limits of the motor are observed.
- If pressure drops due to high air comsumption, the REflex function releases reserves that increase free air delivery.
  Reliability of supply
- The pressure range from 6 to 10 bar can be configured variably without changing drive elements.





### Energy savings: compressors with variable speed control. The RSF-PRO series is characterized by quality and efficiency.

RENNER screw compressors with variable speed control are designed for tough industrial applications. Additionally the compressors are equipped with the RENNERtronic intelligent control and monitoring system.

### Do you know how much energy your compressed air station requires and how much goes to waste?

About 60,000 compressed air stations in Germany consume 14 billion kWh of electricity annually. This corresponds to 5% of the electricity consumption of all German industrial plants. The energy savings potential of 30% is immense (4.2 billion kWh)! Moreover your commitment can contribute to reducing environmental pollution.

Compressed air stations work in the most efficient and economical way, if the entire system has been fine-tuned. RENNER, the experienced German manufacturer of quality compressor systems, together with its reliable local distributors, can meet these requirements and get the job done for you.

Our partners in distribution are qualified to check your compressed air station in order to determine your savings potential and guarantee long-term economical operation. We can demonstrate to you, how you could benefit by bringing down your operating cost and making an active contribution to reducing  $CO_2$  emissions at the same time.

#### Optimum use of energy: RENNER screw compressors with variable speed control

- use of an efficient control system for compressors
- use of heat recovery systems
- use of advanced compressed air piping systems without leakage
- regular service by factory-trained service technicians

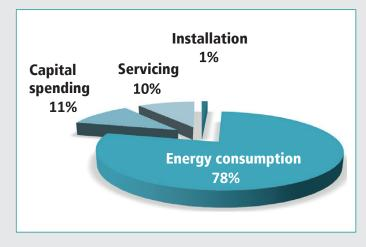
### **Variable speed control**

Strong fluctuations of compressed air cannot be avoided in many operations. Even in such cases compressed air can be generated economically – RENNER screw compressors with variable speed control guarantee a cost efficient steady flow of compressed air. The compressor speed adapts to the actual need for compressed air with variable speed control. This guarantees economic operation; the frequency converter is integrated and firmly installed in the switch cabinet.



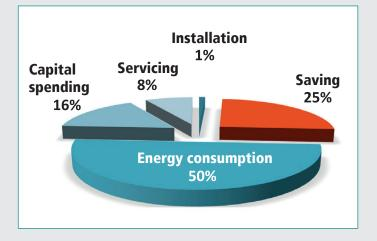
### **Comparing total cost after 5 years:**

**Fixed speed compressors:** 



After 5 years of operation, the energy cost usually amounts to 78% of the total cost of a conventional compressor. The only way to reduce the overall cost is to reduce the cost of energy.





A RENNER RSF compressor can save up to 35% of your energy costs. This yields total savings of 25% of your compressor station and improves your overall energy balance considerably.





Screw compressors RS-PRO 3.0 – 18.5 RSK-PRO 3.0 – 18.5 with refrigeration dryer

Model			Fre	ee air e	delivery <sup>(1)</sup>	1			Мо	tor	Compressed	Noise	Dimensions	Weight
	7.5 b	ar	10 b	ar	13 b	ar	15 b	ar	po۱	ver	air outlet	level	LxWxH	
	m³/min	cfm	m³/min	cfm	m³/min	cfm	m³/min	cfm	kW	HP	inch	dB(A) <sup>(2)</sup>	mm	kg
RS-PRO 3.0	0.54	19	0.41	15	0.29	10	0.24	8	3.0	4.0	G1⁄2	67/63/61 <sup>(3)</sup>	540 x 553 x 1014	153/167/176 <sup>(3)</sup>
RS-PRO 4.0	0.69	24	0.55	20	0.44	16	0.37	13	4.0	5.5	G1⁄2	67/63/61 <sup>(3)</sup>	540 x 553 x 1014	153/167/176 <sup>(3)</sup>
RS-PRO 5.5	0.91	32	0.78	28	0.61	22	0.51	18	5.5	7.5	G1⁄2	67/63/61 <sup>(3)</sup>	540 x 553 x 1014	172/186/195 <sup>(3)</sup>
RS-PRO 7.5	1.25	44	1.09	38	0.86	30	0.79	28	7.5	10.0	G1⁄2	67/63/61 <sup>(3)</sup>	540 x 553 x 1014	198/212/221 <sup>(3)</sup>
RS-PRO 11.0	1.61	57	1.56	55	1.29	46	1.11	39	11.0	15.0	G1⁄2	74/70/68(3)	540 x 553 x 1014	216/230/239(3)
RS-PRO 2-11.0	1.88	66	1.61	57	1.30	46	1.12	40	11.0	15.0	G¾	69 <sup>(4)</sup>	1078 x 684 x 1131	337(4)
RS-PRO 15.0	2.67	94	2.31	82	1.86	66	1.69	60	15.0	20.0	G¾	72 <sup>(4)</sup>	1078 x 684 x 1131	350(4)
RS-PRO 18.5	2.82	100	2.45	87	1.96	69	1.78	63	18.5	25.0	G¾	74(4)	1078 x 684 x 1131	371 <sup>(4)</sup>
RSK-PRO 3.0	0.54	19	0.41	15	0.29	10	0.24	8	3.0	4.0	G1⁄2	63/61(5)	994 x 553 x 1014	203/212(5)
RSK-PRO 4.0	0.69	24	0.55	20	0.44	16	0.37	13	4.0	5.5	G1⁄2	63/61(5)	994 x 553 x 1014	203/212(5)
RSK-PRO 5.5	0.91	32	0.78	28	0.61	22	0.51	18	5.5	7.5	G1⁄2	63/61(5)	994 x 553 x 1014	222/231(5)
RSK-PRO 7.5	1.25	44	1.09	38	0.86	30	0.79	28	7.5	10.0	G1⁄2	63/61(5)	994 x 553 x 1014	251/260(5)
RSK-PRO 11.0	1.61	57	1.56	55	1.29	46	1.11	39	11.0	15.0	G1⁄2	70/68(5)	994 x 553 x 1014	269/278(5)
RSK-PRO 2-11.0	1.88	66	1.61	57	1.30	46	1.12	40	11.0	15.0	G¾	69 <sup>(4)</sup>	1423 x 684 x 1131	376(4)
RSK-PRO 15.0	2.67	94	2.31	82	1.86	66	1.69	60	15.0	20.0	G¾	72 <sup>(4)</sup>	1423 x 684 x 1131	389(4)
RSK-PRO 18.5	2.82	100	2.45	87	1.96	69	1.78	63	18.5	25.0	G¾	74(4)	1423 x 684 x 1131	430(4)

<sup>(1)</sup> according to ISO 1217 Annex C <sup>(4)</sup> with rear duct silencer

<sup>(2)</sup> according to DIN EN ISO 2151:2009 <sup>(3)</sup> <sup>(5)</sup> with rear duct silencer / with super rear duct silencer

<sup>(3)</sup> without rear duct silencer / with rear duct silencer / with super rear duct silencer er All models with ball valve and electrical feed cable.

Options			Part no.
Star-delta-starter for all 3.0 kW and 4.0 kW compressors (fro	m 5.5 kW inclusive)		10866
Rotation direction control via phase rotation control			10867
Electronic control RENNERtronic			10869
Electronic control RENNERtronic Plus			00829
Rear duct silencer (sound reduction of about 4 dB)	RS-PRO 3.0 – 11.0	Compressor overall dimensions: length +200 mm	21264
Super rear duct silencer (sound reduction of about 6 dB)	RS-PRO 3.0 – 11.0	Compressor overall dimensions: length +280 mm	04829
Super rear duct silencer (sound reduction of about 2 dB)	RSK-PRO 3.0 - 11.0	Compressor overall dimensions: length +80 mm	20902
Exhaust air box	RS-PRO / 3.0 – 11.0		04778
Level actuated drain for refrigeration dryer			05311
IE4 motor			on request



1

RSF-PRO 5.5 – 18.5 RSKF-PRO 5.5 – 18.5 with refrigeration dryer RENNER

all with variable speed control, pre-filter frames and electronic control RENNERtronic

Model		Free	e air deli	very n	n³/min (R	Eflex	( <sup>)(1)(2)</sup>		Fre	e air e	lelivery <sup>(1)</sup>			otor	Compressed	Noise	Dimensions	Weight
	min		max. 6 ba		max. 8 ba		max. 10 ba		13 ba	ar	15 ba	ar	po	wer	air outlet	level	L x W x H	
	m³/min	cfm	m³/min	cfm	m³/min	cfm	m³/min	cfm	m³/min	cfm	m³/min	cfm	kW	HP	inch	dB(A)(3)	mm	kg
RSF-PRO 5.5	0.27	9.5	0.98	35	0.90	32	0.78	28	0.31-0.61	11-22	0.26-0.51	9-18	5.5	7.5	G1⁄2	62	824 x 553 x 1014	215
RSF-PRO 7.5	0.33	12	1.37	48	1.24	44	1.09	38	0.43-0.86	15-30	0.40-0.79	14-28	7.5	10.0	G1⁄2	62	824 x 553 x 1014	237
RSF-PRO 11.0	0.42	15	1.64	58	1.60	57	1.56	55	0.65-1.29	23-46	0.56-1.11	20-39	11.0	15.0	G1⁄2	69	824 x 553 x 1014	263
RSF-PRO 2-11.0	0.53	19	2.04	72	1.82	64	1.61	57	0.71-1.30	25-46	0.67-1.12	24-40	11.0	15.0	G¾	68	1078 x 684 x 1131	373
RSF-PRO 15.0	0.71	25	2.74	97	2.57	91	2.31	81	0.93-1.86	33-66	0.84-1.69	30-60	15.0	20.0	G¾	71	1078 x 684 x 1131	397
RSF-PRO 18.5	0.88	31	2.82	100	2.64	93	2.45	87	0.98-1.96	35-69	0.89-1.78	31-63	18.5	25.0	G¾	73	1078 x 684 x 1131	418
RSKF-PRO 5.5	0.27	9.5	0.98	35	0.90	32	0.78	28	0.31-0.61	11-22	0.26-0.51	9-18	5.5	7.5	G1⁄2	62	1079 x 553 x 1014	251
RSKF-PRO 7.5	0.33	12	1.37	48	1.24	44	1.09	38	0.43-0.86	15-30	0.40-0.79	14-28	7.5	10.0	G1⁄2	62	1079 x 553 x 1014	273
RSKF-PRO 11.0	0.42	15	1.64	58	1.60	57	1.56	55	0.65-1.29	23-46	0.56-1.11	20-39	11.0	15.0	G1⁄2	69	1079 x 553 x 1014	299
RSKF-PRO 2-11.0	0.53	19	2.04	72	1.82	64	1.61	57	0.71-1.30	25-46	0.67-1.12	24-40	11.0	15.0	G¾	68	1423 x 684 x 1131	412
RSKF-PRO 15.0	0.71	25	2.74	97	2.57	91	2.31	81	0.93-1.86	33-66	0.84-1.69	30-60	15.0	20.0	G¾	71	1423 x 684 x 1131	456
RSKF-PRO 18.5	0.88	31	2.82	100	2.64	93	2.45	87	0.98-1.96	35-69	0.89-1.78	31-63	18.5	25.0	G¾	73	1423 x 684 x 1131	477
<sup>(1)</sup> according to IS All models with b						to 10	bar, contir	nuousl	y variable	<sup>(3)</sup> a	ccording to	DIN E	N ISO	2151	:2009			
Options																	Pa	rt no.
Electronic control	RENNER	ronic	Plus														0	5591

Level actuated drain for refrigeration dryer	05311
IE4 motor	on request





Screw compressors RSD-PRO 3.0 – 18.5 on galvanized air receiver

air receiver according to AD2000 directives (from 250 ltr with hand hole)

Model			Free	air d	elivery <sup>(1)</sup>	)				otor	Compressed air outlet	Noise level	Air receiver	Dimensions L x W x H	Weight
	7.5 k		10 b		13 ba m³/min		15 ba		kW	wer HP	inch	dB(A) <sup>(2)</sup>	ltr		ka.
	m³/min	стт	m²/min	стт	m²/min	crm	m²/min	crm	KVV	нр	inch	ub(A)/	IU	mm	kg
RSD-PRO 3.0	0.54	19	0.41	15	-	-	-	-	3.0	4.0	G1⁄2	67/63/61 <sup>(3)</sup>	90(4)	982 x 553 x 1499	204/218/227 <sup>(3)</sup>
RSD-PRO 4.0	0.69	24	0.55	20	-	-	-	-	4.0	5.5	G1⁄2	67/63/61 <sup>(3)</sup>	90(4)	982 x 553 x 1499	204/218/227(3)
RSD-PRO 5.5	0.91	32	0.78	28	-	-	-	-	5.5	7.5	G1⁄2	67/63/61 <sup>(3)</sup>	90(4)	982 x 553 x 1499	223/237/246(3)
RSD-PRO 3.0	0.54	19	0.41	15	0.29	10	0.24	8	3.0	4.0	G1⁄2	67/63/61 <sup>(3)</sup>	2x90 <sup>(4)</sup>	982 x 755 x 1510	249/263/272(3)
RSD-PRO 4.0	0.69	24	0.55	20	0.44	16	0.37	13	4.0	5.5	G1⁄2	67/63/61 <sup>(3)</sup>	2x90 <sup>(4)</sup>	982 x 755 x 1510	249/263/272 <sup>(3)</sup>
RSD-PRO 5.5	0.91	32	0.78	28	0.61	22	0.51	18	5.5	7.5	G1⁄2	67/63/61 <sup>(3)</sup>	2x90 <sup>(4)</sup>	982 x 755 x 1510	268/282/291 <sup>(3)</sup>
RSD-PRO 7.5	1.25	44	1.09	38	0.86	30	0.79	28	7.5	10.0	G1⁄2	67/63/61 <sup>(3)</sup>	2x90 <sup>(4)</sup>	982 x 755 x 1510	294/308/317 <sup>(3)</sup>
RSD-PRO 3.0	0.54	19	0.41	15	0.29	10	0.24	8	3.0	4.0	G1⁄2	67/63/61 <sup>(3)</sup>	250	1397 x 612 x 1624	239/253/262(3)
RSD-PRO 4.0	0.69	24	0.55	20	0.44	16	0.37	13	4.0	5.5	G1⁄2	67/63/61 <sup>(3)</sup>	250	1397 x 612 x 1624	239/253/262 <sup>(3)</sup>
RSD-PRO 5.5	0.91	32	0.78	28	0.61	22	0.51	18	5.5	7.5	G1⁄2	67/63/61 <sup>(3)</sup>	250	1397 x 612 x 1624	258/272/281 <sup>(3)</sup>
RSD-PRO 7.5	1.25	44	1.09	38	0.86	30	0.79	28	7.5	10.0	G1⁄2	67/63/61 <sup>(3)</sup>	250	1397 x 612 x 1624	284/298/307 <sup>(3)</sup>
RSD-PRO 11.0	1.61	57	1.56	55	1.29	46	1.11	39	11.0	15.0	G1⁄2	74/70/68(3)	250	1397 x 612 x 1624	302/316/325 <sup>(3)</sup>
RSD-PRO 2-11.0	1.88	66	1.61	57	1.30	46	1.12	40	11.0	15.0	G¾	69(5)	250	1397 x 684 x 1721	424(5)
RSD-PRO 15.0	2.67	94	2.31	82	1.86	66	1.69	60	15.0	20.0	G¾	72 <sup>(5)</sup>	250	1397 x 684 x 1721	435(5)
RSD-PRO 18.5	2.82	100	2.45	87	1.96	69	1.78	63	18.5	25.0	G¾	74(5)	500	1778 x 710 x 1826	501(5)

<sup>(1)</sup> according to ISO 1217 Annex C <sup>(4)</sup> Type examination is available.

<sup>(5)</sup> with rear duct silencer All models with ball valve and electrical feed cable.

Options			Part no.
Star-delta-starter for all 3.0 kW and 4.0 kW compressors (from 5.5 kW in	nclusive)		10866
Rotation direction control via phase rotation control			10867
Galvanized 500 ltr air receiver (supplement on galvanized 250 ltr air receiver)	eiver version)		17459
Electronic control RENNERtronic			10869
Electronic control RENNERtronic Plus			00829
Rear duct silencer (sound reduction of about 4 dB)	RSD-PRO 3.0 - 11.0	Compressor overall dimensions: length +200 mm	21264
Super rear duct silencer (sound reduction of about 6 dB)	RSD-PRO 3.0 - 11.0	Compressor overall dimensions: length +280 mm	04829
Exhaust air box	RSD-PRO 3.0 – 11.0		04778
Kit for 90/250/270/500 ltr air receiver with level-controlled condensate of	drain		03162
Kit for 2x90 ltr air receiver with level-controlled condensate drain			13274
Metal bumper set for 90 ltr air receiver (consisting of 4 pieces, each Ø 7	5 mm / height 15 mm)		15220
Metal bumper set for 250/270/500 ltr air receiver (consisting of 4 pieces	, each Ø 75 mm / height 4	0 mm)	15221
IE4 motor			on request
Water-cooling system			on request



RSDF-PRO 5.5 – 18.5 on galvanized air receiver, with variable speed control, pre-filter frames and electronic control RENNERtronic

air receiver according to AD2000 directives (from 250 ltr with hand hole)

#### RSDF-PRO 5.5 – 18.5

							(0)			_									
Model		Fr	ee air d	elive	ery (REfl	ex)(1)	(2)		Fre	e air d	lelivery <sup>(1)</sup>			tor	Compressed		Air	Dimensions	Weight
	min	<b>I.</b>	max. 6 ba		max. 8 ba		max. 10 ba		13 ba	ar	15 b	ar	ро	wer	air outlet	level	receiver	LxWxH	
	m³/min	cfm	m³/min	cfm	m³/min	cfm	m³/min	cfm	m³/min	cfm	m³/min	cfm	kW	HP	inch	dB(A)(3)	ltr	mm	kg
RSDF-PRO 5.5	0.27	9.5	0.98	35	0.90	32	0.78	28	-	-	_	-	5.5	7.5	G1⁄2	62	90(4)	982 x 553 x 1504	266
RSDF-PRO 5.5	0.27	9.5	0.98	35	0.90	32	0.78	28	-	-	_	-	5.5	7.5	G1⁄2	62	2x90 <sup>(4)</sup>	982 x 755 x 1550	311
RSDF-PRO 7.5	0.33	12	1.37	48	1.24	44	1.09	38	-	-	_	-	7.5	10.0	G1⁄2	62	2x90 <sup>(4)</sup>	982 x 755 x 1550	333
RSDF-PRO 5.5	0.27	9.5	0.98	35	0.90	32	0.78	28	0.31-0.61	11-22	0.26-0.51	9-18	5.5	7.5	G1⁄2	62	250	1397 x 612 x 1624	301
RSDF-PRO 7.5	0.33	12	1.37	48	1.24	44	1.09	38	0.43-0.86	15-30	0.40-0.79	14-28	7.5	10.0	G1⁄2	62	250	1397 x 612 x 1624	323
RSDF-PRO 11.0	0.42	15	1.64	58	1.60	57	1.56	55	0.65-1.29	23-46	0.56-1.11	20-39	11.0	15.0	G1⁄2	69	250	1397 x 612 x 1624	349
RSDF-PRO 2-11.0	0.53	19	2.04	72	1.82	64	1.61	57	0.71-1.30	25-46	0.67-1.12	24-40	11.0	15.0	G¾	68	250	1397 x 684 x 1721	460
RSDF-PRO 15.0	0.71	25	2.74	97	2.57	91	2.31	81	0.93-1.86	33-66	0.84-1.69	30-60	15.0	20.0	G¾	71	250	1397 x 684 x 1721	484
RSDF-PRO 18.5	0.88	31	2.82	100	2.64	93	2.45	87	0.98-1.96	35-69	0.89-1.78	31-63	18.5	25.0	G¾	73	500	1778 x 710 x 1826	548
<sup>(1)</sup> according to ISC <sup>(4)</sup> Type examinatio									nuously va rical feed c		<sup>(3)</sup> acco	ording 1	to DIN	EN IS	0 2151:2009				

Options	Part no.
Galvanized 500 ltr air receiver (supplement on galvanized 250 ltr air receiver version)	17459
Electronic control RENNERtronic Plus	05591
Kit for 90/250/270/500 ltr air receiver with level-controlled condensate drain	03162
Kit for 2x90 ltr air receiver with level-controlled condensate drain	13274
Metal bumper set for 90 ltr air receiver (consisting of 4 pieces, each Ø 75 mm / height 15 mm)	15220
Metal bumper set for 250/270/500 ltr air receiver (consisting of 4 pieces, each Ø 75 mm / height 40 mm)	15221
IE4 motor	on request
Water-cooling system	on request







RSDK-PRO 3.0 – 18.5 with refrigeration dryer, on galvanized air receiver

air receiver according to AD2000 directives (from 250 ltr with hand-hole)

RSDK-PRO 3.0 –	18.5														
Model			Fre	e air (	delivery <sup>(1)</sup>	)			Мо	tor	Compressed	Noise level	Air	Dimensions	Weight
	7.5 b	ar	10 ba	ar	13 b	ar	15 b	ar	ро	ver	air outlet		receiver	LxWxH	
	m³/min	cfm	m³/min	cfm	m³/min	cfm	m³/min	cfm	kW	HP	inch	dB(A) <sup>(2)</sup>	ltr	mm	kg
RSDK-PRO 3.0	0.54	19	0.41	15	-	-	-	-	3.0	4.0	G1⁄2	63/61 <sup>(3)</sup>	90(4)	1044 x 553 x 1504	254/263 <sup>(3)</sup>
RSDK-PRO 4.0	0.69	24	0.55	20	-	-	-	-	4.0	5.5	G1⁄2	63/61 <sup>(3)</sup>	90(4)	1044 x 553 x 1504	254/263 <sup>(3)</sup>
RSDK-PRO 5.5	0.91	32	0.78	28	-	-	-	-	5.5	7.5	G1⁄2	63/61 <sup>(3)</sup>	90(4)	1044 x 553 x 1504	273/282(3)
RSDK-PRO 3.0	0.54	19	0.41	15	_	_	-	_	3.0	4.0	G1⁄2	63/61 <sup>(3)</sup>	2x90 <sup>(4)</sup>	1035 x 755 x 1550	299/308 <sup>(3)</sup>
RSDK-PRO 4.0	0.69	24	0.55	20	-	-	-	-	4.0	5.5	G1⁄2	63/61 <sup>(3)</sup>	2x90 <sup>(4)</sup>	1035 x 755 x 1550	299/308 <sup>(3)</sup>
RSDK-PRO 5.5	0.91	32	0.78	28	-	-	-	-	5.5	7.5	G1⁄2	63/61 <sup>(3)</sup>	2x90 <sup>(4)</sup>	1035 x 755 x 1550	318/327(3)
RSDK-PRO 7.5	1.25	44	1.09	38	-	-	-	-	7.5	10.0	G1⁄2	63/61 <sup>(3)</sup>	2x90 <sup>(4)</sup>	1035 x 755 x 1550	347/356 <sup>(3)</sup>
RSDK-PRO 3.0	0.54	19	0.41	15	0.29	10	0.24	8	3.0	4.0	G1⁄2	63/61 <sup>(3)</sup>	250	1397 x 612 x 1624	289/298(3)
RSDK-PRO 4.0	0.69	24	0.55	20	0.44	16	0.37	13	4.0	5.5	G1⁄2	63/61 <sup>(3)</sup>	250	1397 x 612 x 1624	289/298(3)
RSDK-PRO 5.5	0.91	32	0.78	28	0.61	22	0.51	18	5.5	7.5	G1⁄2	63/61 <sup>(3)</sup>	250	1397 x 612 x 1624	308/317 <sup>(3)</sup>
RSDK-PRO 7.5	1.25	44	1.09	38	0.86	30	0.79	28	7.5	10.0	G1⁄2	63/61 <sup>(3)</sup>	250	1397 x 612 x 1624	337/346(3)
RSDK-PRO 11.0	1.61	57	1.56	55	1.29	46	1.11	39	11.0	15.0	G1⁄2	70/68(3)	250	1397 x 612 x 1624	355/364 <sup>(3)</sup>
RSDK-PRO 2-11.0	1.88	66	1.61	57	1.30	46	1.12	40	11.0	15.0	G¾	69(5)	250	1423 x 684 x 1721	463(5)
RSDK-PRO 15.0	2.67	94	2.31	82	1.86	66	1.69	60	15.0	20.0	G¾	72(5)	250	1423 x 684 x 1721	475(5)
RSDK-PRO 18.5	2.82	100	2.45	87	1.96	69	1.78	63	18.5	25.0	G¾	74(5)	500	1778 x 710 x 1826	560(5)

<sup>(1)</sup> according to ISO 1217 Annex C <sup>(4)</sup> Type examination is available.  $^{(2)}$  according to DIN EN ISO 2151:2009  $^{(5)}$  with rear duct silencer

<sup>(3)</sup> with rear duct silencer / with super rear duct silencer All models with ball valve and electrical feed cable.

Options	Part no.
Star-delta-starter for all 3.0 kW and 4.0 kW compressors (from 5.5 kW inclusive)	10866
Rotation direction control via phase rotation control	10867
Galvanized 500 ltr air receiver (supplement on galvanized 250 ltr air receiver version)	17459
Electronic control RENNERtronic	10869
Electronic control RENNERtronic Plus	00829
Super rear duct silencer (sound reduction of about 2 dB) RSDK-PRO 3.0 – 11.0 Compressor overall dimensions: length +80 mm	20902
Kit for 90/250/270/500 ltr air receiver with level-controlled condensate drain	03162
Kit for 2x90 ltr air receiver with level-controlled condensate drain	13274
Level actuated drain for refrigeration dryer	05311
Metal bumper set for 90 ltr air receiver (consisting of 4 pieces, each Ø 75 mm / height 15 mm)	15220
Metal bumper set for 250/270/500 ltr air receiver (consisting of 4 pieces, each Ø 75 mm / height 40 mm)	15221
IE4 motor	on request
Water-cooling system	on request



RSDKF-PRO 5.5 – 18.5 on galvanized air receiver, with variable speed control, pre-filter frames and electronic control RENNERtronic



air receiver according to AD2000 directives (from 250 ltr with hand-hole)

#### RSDKF-PRO 5.5 – 18.5

Model	F	ree a	ir deliv	erv n	n³/min (I	RFfle	x)(1)(2)		Fre	e air d	delivery <sup>(1</sup>	)	Mo	tor	Compressed	Noise	Air	Dimensions	Weigh
mouch	min		max. 6 ba	at	max. 8 ba	at	max. 10 ba		13 b		15 b		pov		air outlet		receiver		incigii
	m³/min	cfm	m³/min	cfm	m³/min	cfm	m³/min	cfm	m³/min	cfm	m³/min	cfm	kW	HP	inch	dB(A) <sup>(3)</sup>	ltr	mm	kg
RSDKF-PRO 5.5	0.27	9.5	0.98	35	0.90	32	0.78	28	-	-	_	-	5.5	7.5	G1⁄2	62	90(4)	1129 x 553 x 1504	302
RSDKF-PRO 5.5	0.27	9.5	0.98	35	0.90	32	0.78	28	-	-	_	-	5.5	7.5	G1⁄2	62	2x90 <sup>(4)</sup>	1120 x 755 x 1550	347
RSDKF-PRO 7.5	0.33	12	1.37	48	1.24	44	1.09	38	-	-	-	-	7.5	10.0	G1⁄2	62	2x90 <sup>(4)</sup>	1120 x 755 x 1550	369
RSDKF-PRO 5.5	0.27	9.5	0.98	35	0.90	32	0.78	28	0.31-0.61	11-22	0.26-0.51	9-18	5.5	7.5	G1⁄2	62	250	1397 x 612 x 1624	337
RSDKF-PRO 7.5	0.33	12	1.37	48	1.24	44	1.09	38	0.43-0.86	15-30	0.40-0.79	14-28	7.5	10.0	G1⁄2	62	250	1397 x 612 x 1624	359
RSDKF-PRO 11.0	0.42	15	1.64	58	1.60	57	1.56	55	0.65-1.29	23-46	0.56-1.11	20-39	11.0	15.0	G1⁄2	69	250	1397 x 612 x 1624	385
RSDKF-PRO 2-11.0	0.53	19	2.04	72	1.82	64	1.61	57	0.71-1.30	25-46	0.67-1.12	24-40	11.0	15.0	G¾	68	250	1423 x 684 x 1721	500
RSDKF-PRO 15.0	0.71	25	2.74	97	2.57	91	2.31	81	0.93-1.86	33-66	0.84-1.69	30-60	15.0	20.0	G¾	71	250	1423 x 684 x 1721	543
RSDKF-PRO 18.5	0.88	31	2.82	100	2.64	93	2.45	87	0.98-1.96	35-69	0.89-1.78	31-63	18.5	25.0	G¾	73	500	1778 x 710 x 1826	607

<sup>(4)</sup>Type examination is available.

All models with ball valve and electrical feed cable.

Options Part no. Galvanized 500 ltr air receiver (supplement on galvanized 250 ltr air receiver version) 17459 05591 Electronic control RENNERtronic Plus Kit for 90/250/270/500 ltr air receiver with level-controlled condensate drain 03162 Kit for 2x90 ltr air receiver with level-controlled condensate drain 13274 05311 Level actuated drain for refrigeration dryer Metal bumper set for 90 ltr air receiver (consisting of 4 pieces, each Ø 75 mm / height 15 mm) 15220 Metal bumper set for 250/270/500 ltr air receiver (consisting of 4 pieces, each Ø 75 mm / height 40 mm) 15221 IE4 motor on request Water-cooling system on request





IE4 motor

#### Screw compressors

RSD-PRO-ECN 3.0 – 18.5 on powder-coated ECN air receiver RSDK-PRO-ECN 3.0 – 18.5 with refrigeration dryer, on powder-coated ECN air receiver

powder-coated ECN air receivers with inspection opening 2" according to AD2000 directives

Model	Fre	ee air (	delivery <sup>(1</sup>	)		tor	Compressed	Noise level	Air receiver	Dimensions	Weight
	7.5 b	ar	10 b	ar	pov	wer	air outlet			LxWxH	
	m³/min	cfm	m³/min	cfm	kW	HP	inch	dB(A) <sup>(2)</sup>	ltr	mm	kg
RSD-PRO-ECN 3.0	0.54	19	0.41	15	3.0	4.0	G1⁄2	67/63/61 <sup>(3)</sup>	270	1490 x 553 x 1609	247/261/270(3)
RSD-PRO-ECN 4.0	0.69	24	0.55	20	4.0	5.5	G½	67/63/61 <sup>(3)</sup>	270	1490 x 553 x 1609	247/261/270 <sup>(3)</sup>
RSD-PRO-ECN 5.5	0.91	32	0.78	28	5.5	7.5	G1⁄2	67/63/61 <sup>(3)</sup>	270	1490 x 553 x 1609	266/280/289(3)
RSD-PRO-ECN 7.5	1.25	44	1.09	38	7.5	10.0	G1⁄2	67/63/61 <sup>(3)</sup>	270	1490 x 553 x 1609	292/306/315 <sup>(3)</sup>
RSD-PRO-ECN 11.0	1.61	57	1.56	55	11.0	15.0	G1⁄2	74/70/68(3)	270	1490 x 553 x 1609	310/324/333 <sup>(3)</sup>
RSD-PRO-ECN 2-11.0	1.88	66	1.61	57	1.30	46	G1⁄2	69(4)	270	1490 x 684 x 1706	436(4)
RSD-PRO-ECN 15.0	2.67	94	2.31	82	1.86	66	G1⁄2	72 <sup>(4)</sup>	270	1490 x 684 x 1706	448(4)
RSD-PRO-ECN 18.5	2.82	100	2.45	87	1.96	69	G1⁄2	74(4)	500	1880 x 684 x 1803	519 <sup>(4)</sup>
RSDK-PRO-ECN 3.0	0.54	19	0.41	15	3.0	4.0	G1⁄2	63/61(5)	270	1490 x 553 x 1609	297/306(5)
RSDK-PRO-ECN 4.0	0.69	24	0.55	20	4.0	5.5	G1⁄2	63/61 <sup>(5)</sup>	270	1490 x 553 x 1609	297/306(5)
RSDK-PRO-ECN 5.5	0.91	32	0.78	28	5.5	7.5	G1⁄2	63/61 <sup>(5)</sup>	270	1490 x 553 x 1609	316/325(5)
RSDK-PRO-ECN 7.5	1.25	44	1.09	38	7.5	10.0	G1⁄2	63/61 <sup>(5)</sup>	270	1490 x 553 x 1609	345/354(5)
RSDK-PRO-ECN 11.0	1.61	57	1.56	55	11.0	15.0	G1⁄2	70/68(5)	270	1490 x 553 x 1609	360/372 <sup>(5)</sup>
RSDK-PRO-ECN 2-11.0	1.88	66	1.61	57	1.30	46	G1⁄2	69(4)	270	1500 x 684 x 1706	475(4)
RSDK-PRO-ECN 15.0	2.67	94	2.31	82	1.86	66	G1⁄2	72 <sup>(4)</sup>	270	1500 x 684 x 1706	489(4)
RSDK-PRO-ECN 18.5	2.82	100	2.45	87	1.96	69	G1⁄2	74(4)	500	1880 x 684 x 1803	577 <sup>(4)</sup>
<sup>(1)</sup> according to ISO 1217 An <sup>(4)</sup> with rear duct silencer			ding to DII rear duct si				<sup>(3)</sup> without rear du r duct silencer			vith super rear duct silencer and electrical feed cable.	
Options											Part no.
Star-delta-starter for all 3.0	) kW and 4	.0 kW c	ompressor	s (from	5.5 kW	inclusiv	ve)				10866
Rotation direction control	via phase r	otation	control								10867
Powder-coated 500 ltr ECN	l air receive	er (supp	lement on	price of	powde	er-coate	d 270 ltr ECN air	receiver version	)		21882
Electronic control RENNER	tronic										10869
Electronic control RENNER	tronic Plus										00829
Rear duct silencer (sound r	eduction o	f about	4 dB)	R	SD-PRO	-ECN 3.	0-11.0	Cor	npressor overall dime	ensions: length +200 mm	21264
Super rear duct silencer (so	ound reduct	tion of a	about 6 dB	) R	5D-PRO	-ECN 3.	.0 – 11.0	Cor	npressor overall dime	ensions: length +280 mm	04829
Super rear duct silencer (so	ound reduct	tion of a	about 2 dB	) R	SDK-PR	D-ECN 3	3.0 – 11.0	Cor	npressor overall dime	ensions: length +80 mm	20902
Exhaust air box				R	SD-PRO	-ECN /	RSDK-PRO-ECN 3	.0 – 11.0			04778
Level actuated drain for re	frigeration	dryer									05311
Kit for 90/250/270/500 ltr a											03162

on request



RSDF-PRO-ECN 5.5 – 18.5 on powder-coated ECN air receiver and with variable speed control and pre-filter frames RSDKF-PRO-ECN 5.5 – 18.5 on powder-coated ECN air receiver, refrigeration dryer, with variable speed control and pre-filter frames



#### all with electronic control RENNERtronic

powder-coated ECN air receivers with inspection opening 2" according to AD2000 directives

#### RSDF-PRO-ECN 5.5 – 18.5 / RSDKF-PRO-ECN 5.5 – 18.5

Model	Free air delivery(REflex) <sup>(1)(2)</sup>								Motor		Compressed	Noise	Air	Dimensions	Weight
	min.		max.at 6 bar		max. at 8 bar		max. at 10 bar		power		air outlet	level	receiver	L x W x H	
	m³/min	cfm	m³/min	cfm	m³/min	cfm	m³/min	cfm	kW	HP	inch	dB(A) <sup>(3)</sup>	ltr	mm	kg
RSDF-PRO-ECN 5.5	0.27	9.5	0.98	35	0.90	32	0.78	28	5.5	7.5	G1⁄2	62	270	1490 x 553 x 1609	309
RSDF-PRO-ECN 7.5	0.33	12	1.37	48	1.24	44	1.09	39	7.5	10.0	G1⁄2	62	270	1490 x 553 x 1609	331
RSDF-PRO-ECN 11.0	0.42	15	1.64	58	1.60	57	1.56	55	11.0	15.0	G1⁄2	69	270	1490 x 553 x 1609	357
RSDF-PRO-ECN 2-11.0	0.53	19	2.04	72	1.82	64	1.61	57	11.0	15.0	G¾	68	270	1490 x 684 x 1706	472
RSDF-PRO-ECN 15.0	0.71	25	2.74	97	2.57	91	2.31	81	15.0	20.0	G¾	71	270	1490 x 684 x 1706	496
RSDF-PRO-ECN 18.5	0.88	31	2.82	100	2.64	93	2.45	87	18.5	25.0	G¾	73	500	1880 x 684 x 1803	567
RSDKF-PRO-ECN 5.5	0.27	9.5	0.98	35	0.90	32	0.78	28	5.5	7.5	G1⁄2	62	270	1490 x 553 x 1609	345
RSDKF-PRO-ECN 7.5	0.33	12	1.37	48	1.24	44	1.09	39	7.5	10.0	G1⁄2	62	270	1490 x 553 x 1609	367
RSDKF-PRO-ECN 11.0	0.42	15	1.64	58	1.60	57	1.56	55	11.0	15.0	G1⁄2	69	270	1490 x 553 x 1609	393
RSDKF-PRO-ECN 2-11.0	0.53	19	2.04	72	1.82	64	1.61	57	11.0	15.0	G¾	68	270	1500 x 684 x 1706	512
RSDKF-PRO-ECN 15.0	0.71	25	2.74	97	2.57	91	2.31	81	15.0	20.0	G¾	71	270	1500 x 684 x 1706	553
RSDKF-PRO-ECN 18.5	0.88	31	2.82	100	2.64	93	2.45	87	18.5	25.0	G¾	73	500	1880 x 684 x 1803	627

<sup>(1)</sup> according to ISO 1217 Annex E <sup>(2)</sup> REflex function: 6 to 10 bar, continuously variable All models with ball valve and electrical feed cable.

<sup>(3)</sup> according to DIN EN ISO 2151:2009

Options	Part no.
Powder-coated 500 ltr ECN air receiver (supplement on price of powder-coated 270 ltr ECN air receiver version)	21882
Electronic control RENNERtronic Plus	05591
Level actuated drain for refrigeration dryer	05311
Kit for 90/250/270/500 ltr air receiver with level-controlled condensate drain	03162
Metal bumper set for 250/270/500 ltr air receiver (consisting of 4 pieces, each Ø 75 mm / height 40 mm)	15221
IE4 motor	on request



### **Control system RENNERtronic**

#### Advantages of RENNERtronic

- controls and monitors the units
- · displays
- the main pressure within easily selectable pressure limits
- the compressor temperature
- errors /

fault message storage

- maintenance intervals

### Advantages of RENNERtronic Plus

- $\cdot$  easier operation due to
- a larger display
- additionally equipped with
- a timer and improved BLCO • integrated timer with
- 7 channels
- · displays
  - the power consumption
  - the main pressure within easily adjustable
  - pressure limit – the compressor
  - temperature – errors/ fault message
- storage
- maintenance intervals

Easy to operate thanks to text display of all messages and additional light-emitting diodes.

	CONSIGNATION AND A		Lestlevf	40%		P1	t
6		0.9~	() =E				
	April 1	191	Leitneg		"II	× .	<u> </u>
					2	P3	Ente

# **RENNERcontrol:** Base Load Change Over in a wall mounting box

RENNERcontrol is a Base Load Change Over in a wall mounting box including web visualization and touchscreen. It is available in different versions.

Druck: 5.9 ban Teamenatur: 06\*C



### Advantages of RENNERcontrol

- easy to retrofit
- visualization of compressors
- enhanced fault and maintenance management

### Energy-saving potential of RENNER control system



### **Base Load Change Over**

### Advantages of Base Load Change Over

- Even workload for all compressors in terms of operating hours
- All compressors are activated with the same switch on / off pressure
- High potential for energy savings
- High efficiency for fluctuating air demand



Master	Slave 1	Slave 2
1	2	3
3	1	2
2	3	1

### Available with:

RENNERtronic incl. additional module RENNERtronic Plus RENNERcontrol

### RENNERconnect

Does your compressed air station work economically? RENNERconnect is a superordinate, intelligent control for optimal management and monitoring of your compressed air station. Intelligent, air-demand based connection of the compressors provides not only high energy savings potential, but also ensures increased operational reliability of your compressors.

### Advantages of RENNERconnect

- Compressors with RENNERtronic, RENNERtronic Plus, or RENERlogic can be directly connected to RENNERconnect.
- Maximum energy savings (up to 40%) by avoiding expensive idle time and load / unload switching cycles.
- At least doubles the service life of suction controls, air ends, contactors and motors! The service cost corresponds to the actual load times.



### Optional: internal and external heat recovery.



When using screw compressors, a large amount of heat is also generated in addition to the actual main product – compressed air. With RENNER heat recovery, you can regain up to 94% of the energy you have already used as heat in the form of hot air, industrial water or hot water. This makes perfect sense ecologically and saves a lot of money!

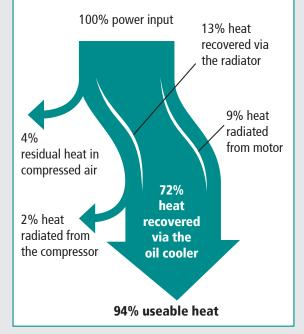
Heat recovery via plate heat exchanger: the heat exchangers feature a very simple installation, the integration into the existing water cycle is done by an installer. No external energy is required for the operation.


- for RENNER screw compressors 7.5 250 kW
- standard: inlet temp. 15°C, outlet temp. 65°C (industrial water) or

inlet temp. 35°C, outlet temp. 65°C (reflux heating)

- other temperature ranges available on request
- safety heat exchanger (drinking water)
- retrofitting available on request

## Useable heat with optimally matched heat recovery:





### Integrated heat exchanger



### **External heat exchanger**







## **COMPRESSED AIR FOR ALL APPLICATIONS**



RENNER GmbH Kompressoren, a family run business established in 1994, develops and assembles economical and energy-efficient compressors. A broad range of compressed air accessories are also part of the product portfolio. The structure and size of the company ensure flexible decisions and short lead times, thus providing optimal focus on the requirements of the customers.

#### THE RENNER MANUFACTURING AND SUPPLY PROGRAMME:

We can supply you with the right compressor for any application – guaranteed.

#### **SCREW COMPRESSORS:**

- from 2.2 to 355 kW
- up to 40 bar, e.g. for manufacture of PET bottles
- compact systems with air receiver, refrigeration dryer, and variable speed control
- heat exchanger integrated or as an external box
- special applications: gas compression, operation of drilling devices, rail, and special-purpose vehicles
- customized models designed to customer specifications

#### **OIL-FREE COMPRESSORS:**

- SCROLL compressors for oil-free compressed air from 1.5 to 30.0 kW
- water-injected screw compressors for oil-free compressed air
- in breathing air quality from 18.5 to 120 kW



#### **PISTON COMPRESSORS:**

- from 1.5 to 11.0 kW
- stationary or mobile, with or without sound insulation

#### **CONTROL SYSTEMS:**

- compressor control systems
- superordinate control systems
- state-of-the-art web server monitoring [IIIndustry 4.0]

#### **COMPRESSED AIR ACCESSORIES:**

• air filters, air receivers, refrigeration dryers, adsorption dryers, condensate drains, and oil-water-separators

### Your RENNER distributor:

#### **RENNER GmbH · Kompressoren**

Emil-Weber-Strasse 32 D-74363 Gueglingen

Phone +49 (0) 7135 93193-0 Fax +49 (0) 7135 93193-50

E-Mail: info@renner-kompressoren.de www.renner-kompressoren.de





